

SPECIFICATIONS

- 1 LIFTING HANDLE
- ② RELEASE ROD
- ③ EXTENSION LOCK BRACKET
- 4 BALANCING SPRING
- (5) SQUARE TUBING (1 1/2" x 1 1/2")
- ADJUSTABLE MOUNTING CHANNEL FITS LADDER RUNG SPACING 10"-12"
- (7) CLAMP BRACKET
- (8) STAINLESS STEEL MOUNTING HARDWARE

CERTIFICATIONS:

COMPLIES WITH OSHA 1910.29 REQUIREMENT FOR FIXED LADDERS

DESIGN LOAD OF 200 POUNDS

	PART#	DESCRIPTION
	BSPY	STEEL, YELLOW POWDER COAT PAINT
	BSPG	STEEL, HOT DIPPED GALVANIZED
	BSPA	ALUMINUM, MILL FINISH
	BSPS	304 STAINLESS STEEL, MILL FINISH
	BSPR	STEEL, RED POWDER COAT PAINT

F	PROJEC	CT:					
Α	RCHITE	CT:					
CO	NTRAC	TOR:					
	QTY:						
	PART#	<u> </u>					
	þ			TITLE:	Safety Post, Ladder Ad	ccess	
9300 7	Always right ti '3rd Aver	Davise nue North MN 55428					
	NAME	DATE	SIZE	DWG. NO.			REV
DRAWN	DKL	05/10/11	Α		BSP_CAD		ן ט ן
RELEASED PNN 03/17/22						SHEET 1	OF 2

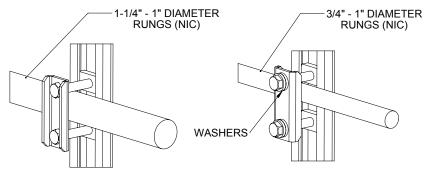
PROPRIETARY AND CONFIDENTIAL: THE INFORMATION CONTAINED IN THIS DRAWING IS THE SOLE PROPERTY OF BABCOCK-DAVIS. ANY REPRODUCTION IN PART OR AS A WHOLE WITHOUT THE WRITTEN PERMISSION OF BABCOCK-DAVIS IS PROHIBITED.

CLAMP BRACKET DETAILS

ROOF HATCH APPLICATION SAFETY POST EXTENDED

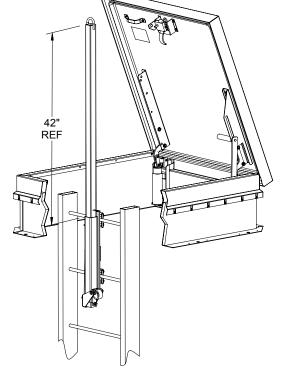
FLOOR DOOR APPLICATION

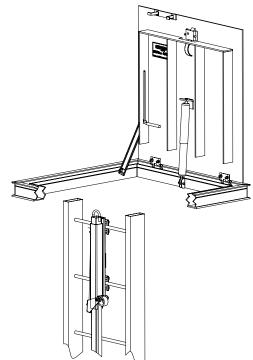
SAFETY POST RETRACTED

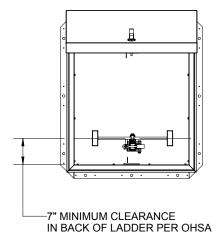


MOUNTING BRACKET WITH FLANGES AWAY FROM LADDER

MOUNTING BRACKET WITH FLANGES TOWARDS LADDER







NOTES:

В

- . CLAMP BRACKETS MAY BE REVERSED TO ACCOMMODATE RUNG SIZES OF 3/4" TO 1-1/4" WITH STANDARD 2" BOLTS FURNISHED. LARGER RUNGS WILL REQUIRE LONGER BOLTS. REINFORCE HOLLOW RUNG LADDERS WITH A SOLID ROUND BAR INTO THE TOP TWO RUNGS TO PROVIDE STRENGTH
- 2. BEFORE MOUNTING SAFETY POST
- MOUNT THE SAFETY POST TO THE REAR OF THE LADDER, WITH THE CLAMP BRACKETS ON THE CLIMBING SIDE RAISE SAFETY POST TO FULLY EXTENDED POSITION THE EXTERNAL LOCK BRACKET ENGAGES TO LOCK THE SAFETY 3. 4.

POST IN PLACE. TO LOWER THE POST, LIFT UP THE RELEASE ROD AND RETRACT THE POST. HATCH AND LADDER NOT INCLUDED - SHOWN FOR SAFETY POST INSTALLATION PURPOSES ONLY.

TITLE: Safety Post, Ladder Access Babcock-Davis

Always right there.

9300 73rd Avenue North
Brooklyn Park, MN 55428 NAME DATE SIZE DWG. NO. REV D BSP_CAD Α DRAWN 05/10/11 RELEASED KO 05/10/11 SHEET 2 OF 2

PROPRIETARY AND CONFIDENTIAL: THE INFORMATION CONTAINED IN THIS DRAWING IS THE SOLE PROPERTY OF BABCOCK-DAVIS. ANY REPRODUCTION IN PART OR AS A WHOLE WITHOUT THE WRITTEN PERMISSION OF BABCOCK-DAVIS IS PROHIBITED.

2